

SETTLE IN SLOVAKIA GOOD IDEA



SLOVAKIA – CLOSER THAN YOU THINK

- Located in the geographical and political heart of Europe
- Easily accessible from all European important centers
- The capital Bratislava lies on the border with Austria and Hungary and 60 km from the Czech border
- 600 MILLION CLIENTS in radius of 2,000 km

Establishment: 1 January 1993 Population: 5,400,000 Area (km²): 49,035 Official currency: Euro Official language: Slovak Political system: Parliamentary democracy with 4 years election term Neighbors: Austria, Czech Republic, Hungary, Poland, Ukraine Time zone: GMT+1 hour

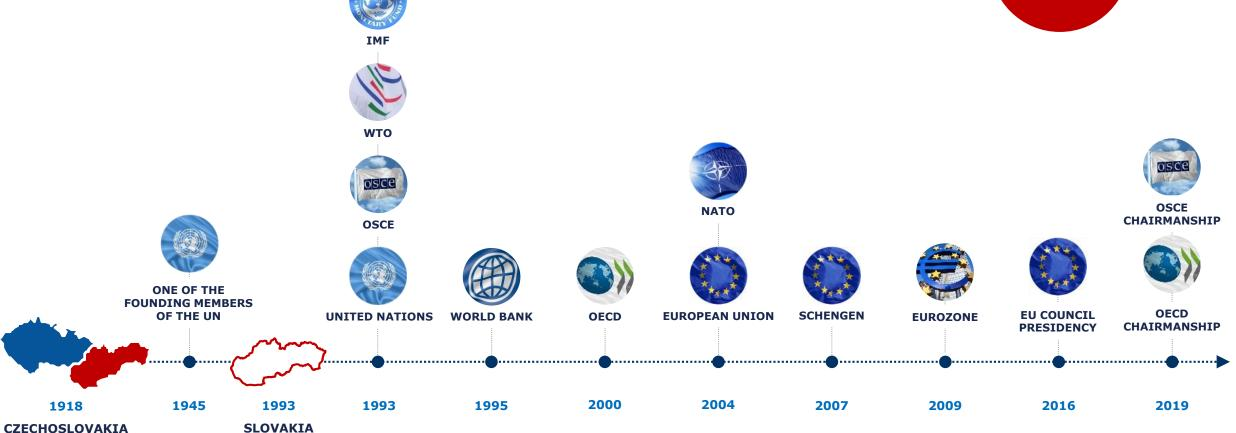






SLOVAKIA – FULLY INTEGRATED EU MEMBER AND RELIABLE GLOBAL PARTNER





Source: SARIO (2019); European Commission, Spring 2019 Standard Eurobarometer Survey



SLOVAKIA HAS EURO CURRENCY AS ONE OF THE FEW IN CEE



EUROZONE MEMBER SINCE 2009

Positive impact on business:

- Limitation of Foreign Exchange Risk
- Lowering Transaction Costs
- Growth in Foreign Trade
- Increased Economic & Financial Stability
- Favorable conditions for long-term business decisions







MEDIUM/LONG TERM POLITICAL RISK ACCORDING TO CREDENDO'S RISK ASSESSMENT



ONE OF THE SAFEST COUNTRIES FOR INVESTORS IN EUROPE

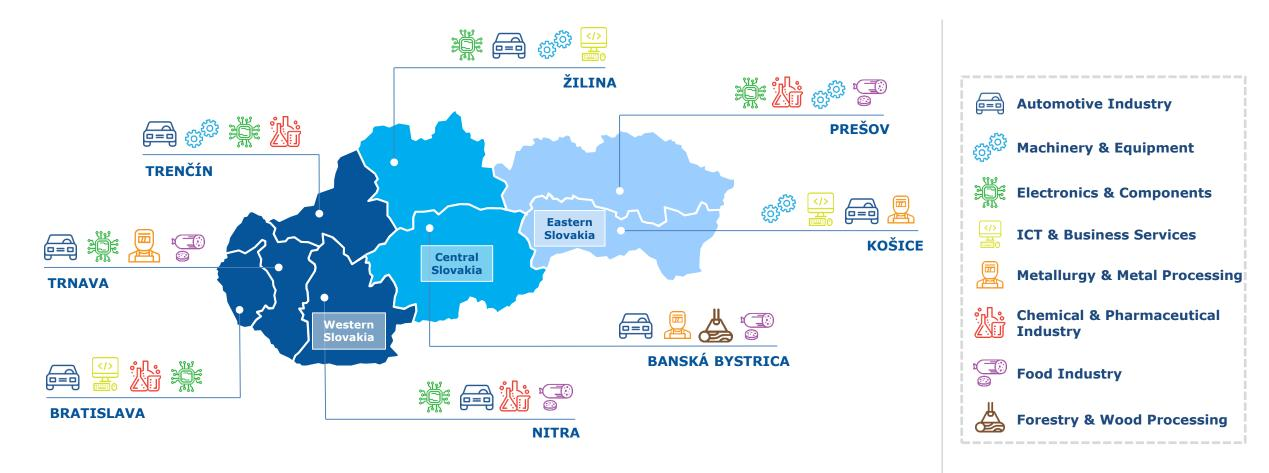
ACCORDING TO POLITICAL RISK ANALYSIS OF CREDIT INSURANCE GROUP CREDENDO, **SLOVAKIA BELONGS TO A GROUP OF COUNTRIES WITH THE SAFEST AND THE MOST POLITICALLY STABLE ENVIRONMENTS IN EUROPE.**



Source: Credit Insurance Group Credendo, Country Risk Assessment (2020); Eurostat, People reporting crime, violence or vandalism in their area (2018)

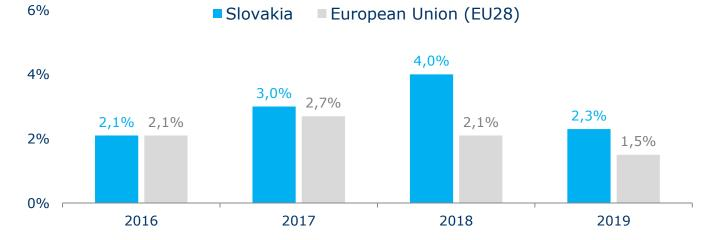


DIVERSIFIED INDUSTRIES ACROSS THE COUNTRY



BASIC MACROECONOMIC DATA INDICATES ECONOMIC STABILITY

GDP GROWTH



	2016	2017	2018	2019
Real GDP Growth	2.1%	3.0%	4.0%	2.3%
Inflation	-0.5%	1.4%	2.5%	2.8%
Unemployment	9.7%	8.1%	6.5%	5.8%

GDP GROWTH PREDICTION BY EUROPEAN COMMISSION

		2020f	2021f
	Germany	- 6.5%	5.9%
٠	Slovakia	-6.7 %	6.6 %
-	Poland	-4.3 %	4.1 %
	Czech Rep.	-6.2 %	5.0 %
	Hungary	-7.0%	6.0 %
	Romania	-6.0%	4.2 %
-	Bulgaria	-7.2%	6.0 %



THE MOST OPEN ECONOMY IN THE EUROPEAN UNION







INTERNATIONAL CHAMBER

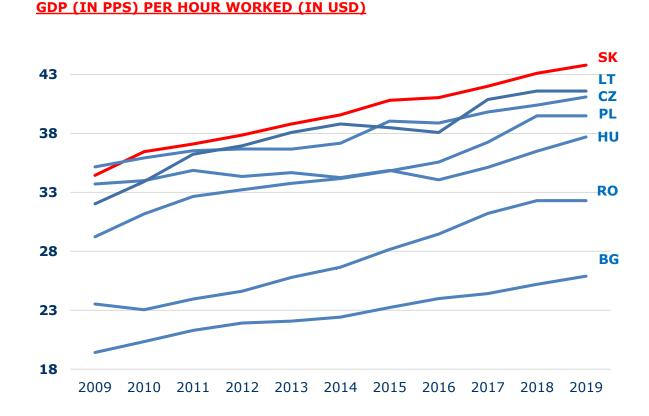
Slovakia ranks as No. 1 globally in EASE OF TRADING ACROSS BORDERS reflecting the time and cost associated with the logistical process of exporting/importing goods (The World Bank ranking).

No. 12

Slovakia ranks as No. 12 in the world in the OPEN MARKETS INDEX assessing openness to trade, trade policy settings, FDI openness and trade-enabling infrastructure (ICC ranking).



SLOVAKIA REACHES THE HIGHEST LABOUR PRODUCTIVITY IN CEE





LEADER IN AUTOMATION – NO. 16 GLOBALLY Slovakia has **165 industrial robots** per 10,000 employees, the best rate in CEE (European avg = 114; World avg = 99)



FDI & TECHNOLOGY TRANSFER LEADER IN CEE In the extent of **bringing new technology** to host country. 15th place worldwide (out of 137 countries)



THE HIGHEST SHARE OF ADDED-VALUE EMPLOYMENT IN CEE

Jobs in **medium-high technology manufacturing** and **knowledge-intensive services** in the CEE region



ONE OF THE LOWEST NUMBER OF LOST WORKING DAYS DUE TO INDUSTRIAL ACTIONS IN EU

per 1,000 employees thanks to existing **tripartite dialogue** – platform ensuring low level of industrial action



THE HIGHEST SHARE OF PEOPLE WORKING AT NIGHT IN EU almost every 4th in the automotive industry

Source: GDP per hour worked: OECD (2019), night shifts, share of people in added value jobs: Eurostat (2019); Automatization: International Federation of Robotics 2018; FDI & Technology Transfer: World Economic Forum, The Global Competitiveness Report 2017–2018; Industrial Actions: European Trade Union Institute, data for years 2010-2019



SLOVAKIA HAS DIVERSIFIED MANUFACTURING SECTOR WITH HIGH-TECH INDUSTRIES



Source: Statistical Office of the Slovak Republic: Yearbook of Industry of the SR 2019 Note: Data includes only companies with over 20 employees.



PRESENT: 9 (CONFIRMED) BRANDS PRODUCED IN SLOVAKIA





VOLKSWAGEN GROUP Germany | 1991 | Bratislava



PSA PEUGEOT CITROËN France | 2003 | Trnava

The most profitable plant of PSA in the world with the most silent press room

New PEUGEOT 208 CITROËN C3







KIA MOTORS South Korea | 2004 | Žilina



KIA cee'd KIA cee'd Sportswagon KIA pro_cee'd KIA Sportage, + ENGINE shop for KIA and HYUNDAI



JAGUAR LAND ROVER United Kingdom | SOP 2018 | Nitra



LAND ROVER Discovery LAND ROVER Defender

177,000

People employed directly embloyed by 4 car producers & Tier 1 suppliers

275,000

Employed dierctly and indirectly by the automotive industry

50%

Share of the automotive industry on total industrial production



4 BEV models & 11 PHEV and MHEV models are produced

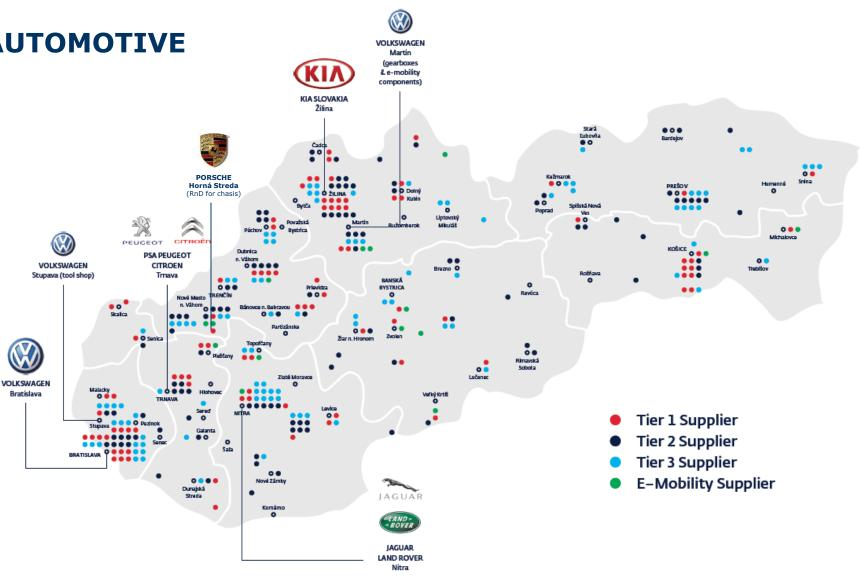
ŠKODA Citigo

SEAT Mii



NETWORK OF 350+ AUTOMOTIVE SUPPLIERS

More than **350 automotive suppliers** are operating in Slovakia. While Western Slovakia still tends to offer numerous benefits to incoming investors, we are experiencing and further expecting an even quicker growth of FDI in the Central and Eastern part of the country





SLOVAKIA VIEWED POSITIVELY AS AN INVESTMENT DESTINATION DECISION MAKERS IN THEIR OWN WORDS



Great Britain | Automotive





Germany | ITC



Brazil | Refrigeration, compressors and condensing units, SSC, R&D

Source: SARIO (2019)

'Slovak government has prepared a very good investment environment for us. You have a very good reputation in high quality production.'

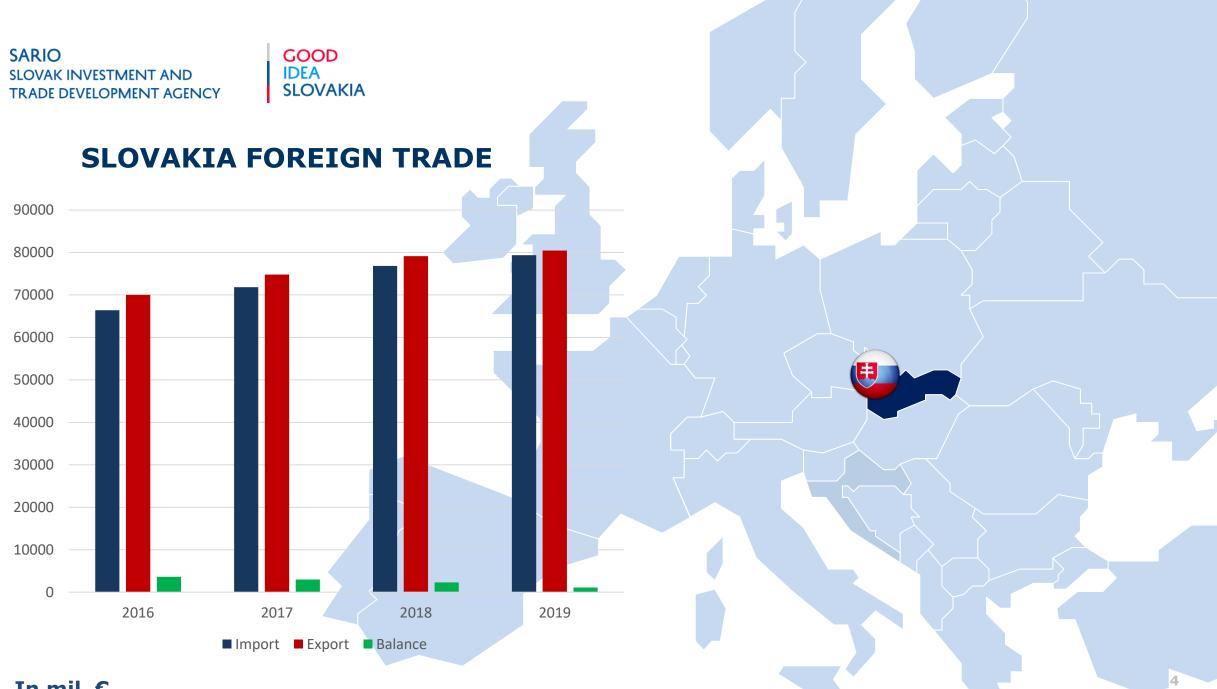
Dr. Ralph Speth | CEO

'Among the important factors were the legal system, the state of the economy, the business climate and the quality of governance. The number one criterion, however, were the people. It was them who had the greatest impact on our company's growth. In 2001, we didn't say we'd be employing 2,000 employees here by 2008.' Veit Dengler | General Manager

'Slovakia won, because we do not search for the cheapest, but the best people. The infrastructure with the universities here with other conditions is a good base for a further development.' Horst Reichardt | President

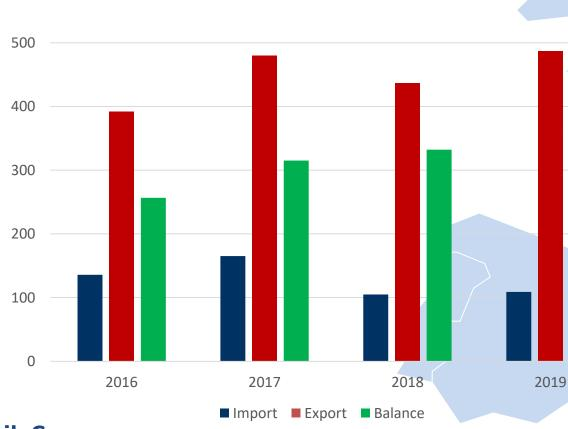
'Today top management team is purely represented by local professionals, with the majority of them working for the company for more than 10 years. This is a very good base for the stability of the company, as they have a better knowledge of the local culture.' Norbert Brath | R&D Global Product Engineering Director

13



In mil. €

FOREIGN TRADE BETWEEN SLOVAKIA AND CROATIA



GOOD IDEA

SLOVAKIA

In mil. €

600

15



FOREIGN TRADE COMMODITIES BETWEEN SLOVAKIA AND CROATIA

Export from Slovakia





Telephone sets

Screens and displays

Import from Croatia





Technical oils



Aluminium products

Automotive vehicles





Fertilizers





Technical oil

SETTLE IN SLOVAKIA GOOD IDEA

SARIO - YOUR ONE STOP SHOP FOR INVESTMENT & TRADE IN SLOVAKIA

Thank you

ADAM, CSUKA Consultant, FOREIGN TRADE DEPARTMENT, SARIO

E: adam.csuka@sario.sk

The content of this document is protected by copyright. The use of texts and images, or even their extracts without the written permission of SARIO is a violation of the provisions of Act no. 185/2015 Coll. Copyright Act and is therefore illegal. This applies particularly to their reproduction, distribution or use in electronic systems. The contents of this presentation cannot be, even partially, copied for commercial purposes, distributed, altered or provided to third parties. Please note that some of the images in this document may be subject to copyright of third parties.